

A-700 Series Cutout — Reverse Current, Rated up to 200 Amps, 28 Vdc

Product Facts

- SPST NO
- **■** Gasket sealed
- Meets many requirements of MIL-PRF-6106



Performance Data

Electrical Characteristics

Contact Arrangement — SPST NO **Rated Operating Voltage** — 28 Vdc

Current Rating, Continuous — 200 Amps

Current Rating at 15 sec. — 1,000 Amps

Current Rating at 1 min. — 500 Amps

Current Rating at 5 min. — 300 Amps

Interrupting Capacity — 4,500 Amps

Reverse Current Setting* — 6 to 17 Amps

Differential Voltage for Pickup — $.85 \pm .15 \text{ V}$

General Characteristics

Temperature Range — -55°C to +71°C

Operating Cycles (Life) at Rated Resistive Load, Min. — 50,000 cycles

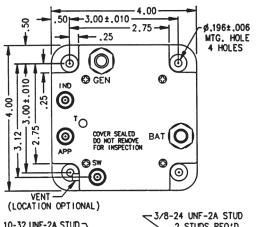
Operating Cycles (Life) Mechanical, Min. — 100,000 cycles

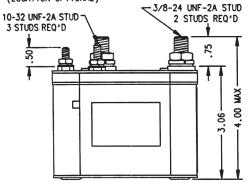
Electrical— 50,000 min. **Weight, Max.** — 2 lbs 15 oz

Coil Characteristics

Duty Cycle — Continuous

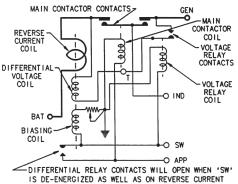
*Over a Voltage Range of 27.5 ± 2.5 Vdc and Calibrated at 12 ± 1 Amp RC at 28 Vdc & 25°C ± 5°C





Mounting Style A

Circuit Configurations (Consult factory for other available circuit configurations)



Circuit Configuration 1

For additional support numbers

please visit www.te.com

 HARTMAN Part Number
 Construction Type
 Mounting Style
 Coil Type
 Circuit TE Config.
 TE Part Number

 A-700AQ-4
 Gasket/Vented
 A Continuous
 1 1616109-4

For factory-direct application assistance, phone 419-521-9500 or fax 419-526-2749.

Catalog 5-1773450-5